

# n e x y®

CAPTURE CRYSTAL CLEAR RETINAL IMAGES IN A FULLY AUTOMATIC WAY





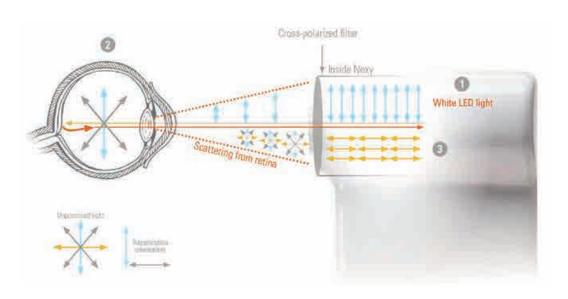
## Nexy: retinal screening at a glance

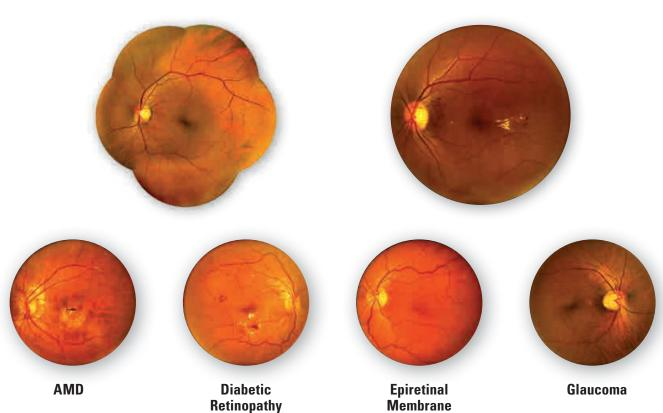
- Fully automated
- Meets social distancing guidelines
- Al compatible



## Exclusive technology

Nexy utilises an innovative cross-polarized light technology that provides excellent image quality while maintaining a compact footprint.



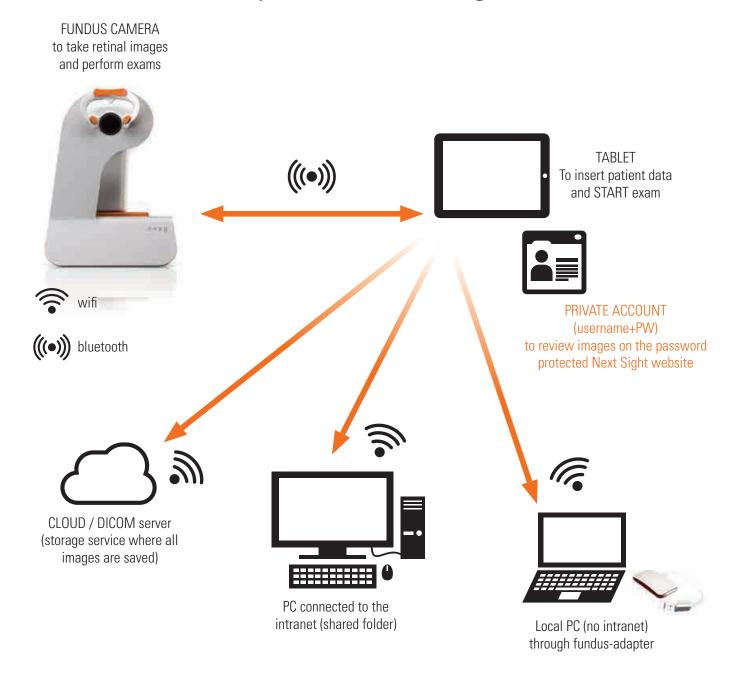


### NEXY VALUE-ADDED FEATURES

- Robotic movements: auto-alignment, autofocus and auto-capture. Just press Start and Nexy does the rest
- Automatic capture of high-quality images for detailed screening and evaluation with minimal personal training
- Pleasant aesthetic: small footprint and ergonomic design
- Modern gesture interaction: the intuitive interface facilitates a quick start and smooth navigation
- Review images from a local PC (in .DCM format as well as jpg/png format) or from an intranet PC
- Review images from the Next Sight website using a personal and secure account
- Teamviewer application for remote assistance



## Way to share images





## Protection of patient data

#### Nexy is GDPR compliant.

Patient sensitive data is secure thanks to client-side data encryption. This means that patient data is encrypted on the sender's side, before it is transmitted to a server such as a cloud storage service.

This client-side encryption guarantees secure privacy and GDPR compliance.

## nexy®

#### TECHNICAL SPECIFICATIONS

HARDWARE SPECIFICATION		
Field of view	45°	
Field of view with mosaic function	90°	
Retinal resolution	14 microns	
Fixations	7 fixations set-ups	
Tablet dimensions	10.4"	
Weight	32,4 lbs	
Size	13,4 x 16,9 x 18,1 in.	

SOFTWARE SPECIFICATION	
Image filters (vascular, choroidal, nerve fibre, red free)	
Cup-to-disc ratio for glaucoma screening	
Automatic mosaic function	
Shared intranet folder	
DICOM standard compatible	
Fundus adapter to transfer images to a local pc	



DATA MANAGEMENT
Full Al integration (option)
Cloud-based secure storage
Client-side data encryption
Automatic database backup
Review images from the password protected website, a network shared folder or a local PC
Multilevel account
Access by personal user



#### **ABOUT US**

The Luneau Technology group, bringing together the Visionix®, Briot® and Weco® brands, is a major force in the market, with a range of equipment to cover all the Eye Care Professionals' requirements: Refraction and ophthalmic diagnosis, lens inspection in industrial production and lens cutting in the optician's lab.

Our aim has always been to provide you with the latest technologies to permit quicker screening for visual disorders and provide a better quality of life, with ever more effective equipment. Our aim is to provide innovative and increasingly efficient technologies that allow you to rapidly screen for visual disorders, providing your patients with a better quality of life





# nexy®